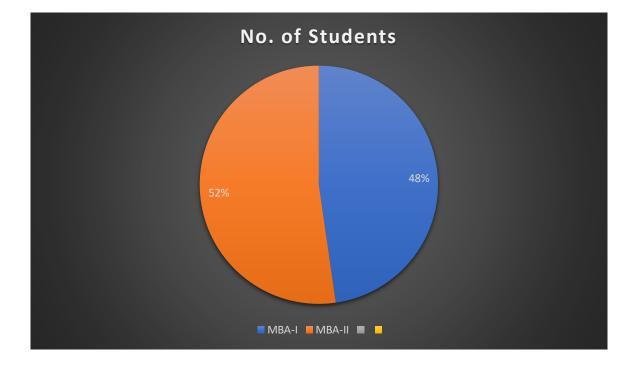
S.K.N. Sinhgad School of Business Management, Pune-41

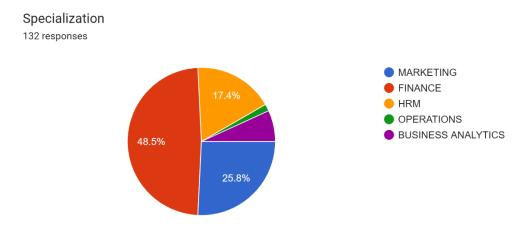
Student Satisfaction Survey Report 2021-2022

Student Satisfaction survey has been conducted regarding Teaching – Learning and Evaluation, which will help to upgrade the quality in higher education.

A web link for survey is: <u>https://docs.google.com/forms/d/e/1FAIpQLScd1X3ieQ0GKCOhRcU-yQs\_T5vyeCBOKWNUhl0SWsB1BGnfg/viewform?usp=sf\_link</u>

No. of respondant 132



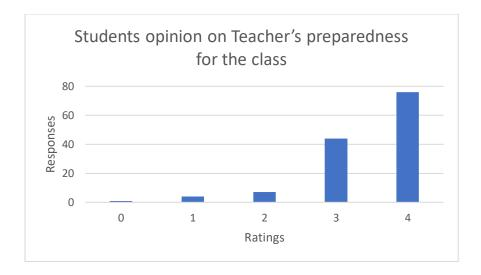


# 1.Syllabus coverage:

4 – 85 to 10	0% 3	– 70 to 84%	2 - 55 to	69% 1 –	30 to 54%	0 – Below 30%
Stuc	lents opi	nion on Sy	llabus cover	age		
100						
80 —						
00				_		
səsuodsay 40 —						
20 —				_		
0 —						
	0		23	4		
		Rat	ings			

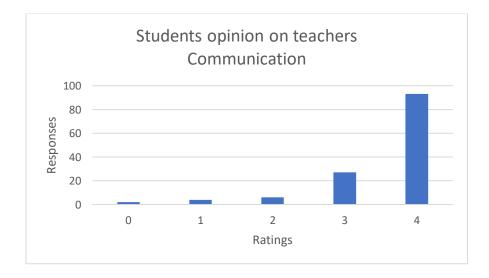
# 2. Teacher's preparedness for the class:

4 - Thoroughly 3 - Satisfactorily 2 - Poorly 1 - Indifferently 0 - Won't teach at all



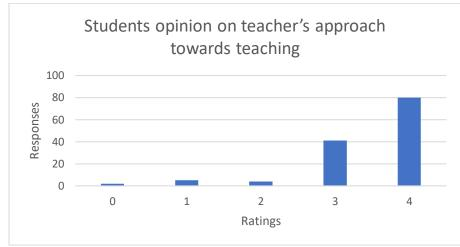
3. Teacher's communication:

4- Always effective 3- Sometimes effective 2- Just satisfactorily 1- Generally ineffective 0- Very poor communication



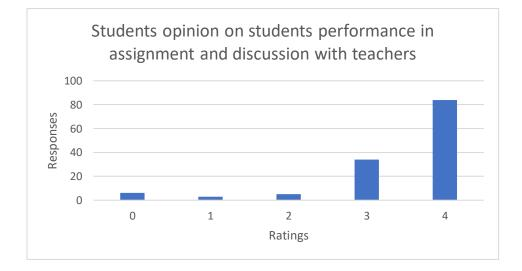
4. Teacher's approach towards teaching:

4 - Excellent 3 - Very good 2 - Good 1 - Fair 0 - Poor



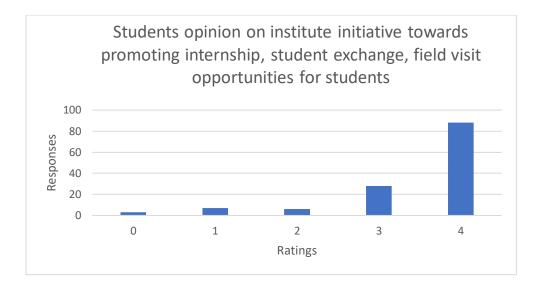
5.Students performance in assignment and discussion with teachers:

4 - Every time 3 - Usually 2 - Occasionally/Sometimes 1 - Rarely 0 - Never



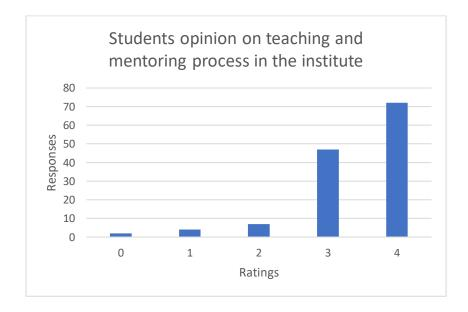
6.Institute initiative towards promoting internship, student exchange, field visit opportunities for students:

4 - Regularly 3 - Often 2 - Sometimes 1 - Rarely 0 - Never



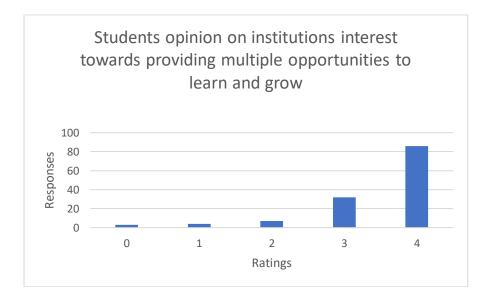
### 7. Teaching and mentoring process in the institute:

4 - Significantly 3 - Very well 2 - Moderately 1 - Marginally 0 - Not at all



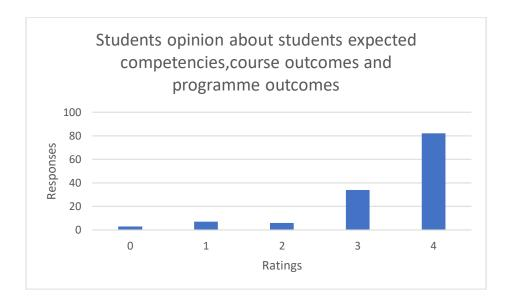
8.Institutions interest towards providing multiple opportunities to learn and grow:

4 – Strongly agree 3 – Agree 2 – Neutral 1 – Disagree 0 – Strongly disagree



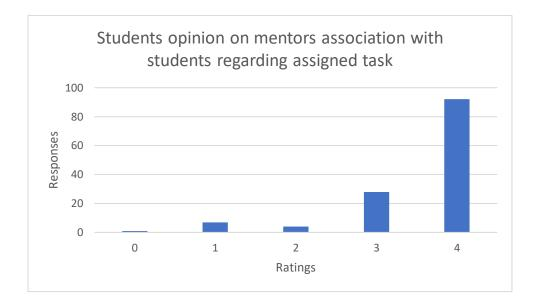
9. Teacher's communication about students expected competencies, course outcomes and program outcomes:

4 - Every time 3 - Usually 2 - Occasionally/Sometimes 1 - Rarely 0 - Never



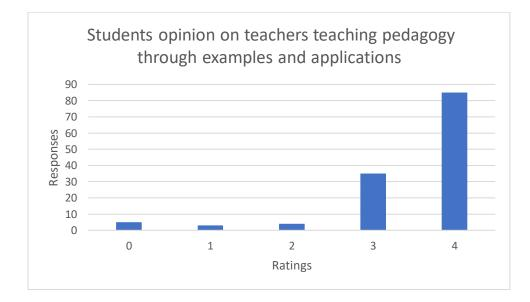
10.Mentors association with students regarding assigned task:

4 - Every time 3 - Usually 2 - Occasionally/Sometimes 1 - Rarely 0 - I don't have a mentor



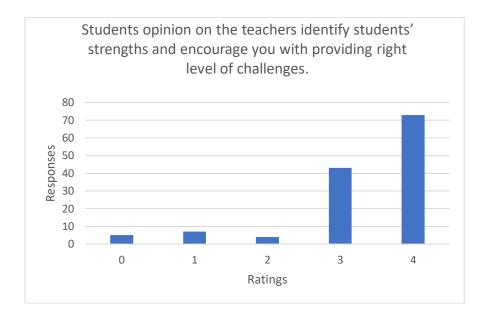
# 11. Teachers teaching pedagogy through examples and applications:

4 - Every time 3 - Usually 2 - Occasionally/Sometimes 1 - Rarely 0 - Never



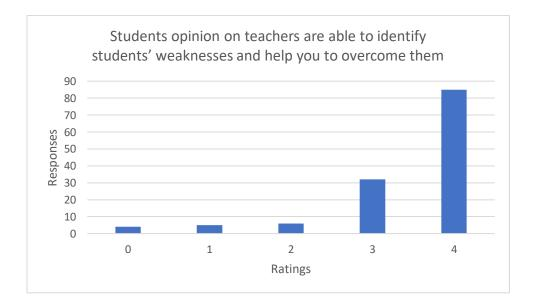
12. The teachers identify students' strengths and encourage you with providing right level of challenges:

#### 4 - Fully 3 - Reasonably 2 - Partially 1 - Slightly 0 - Unable to



13. Teachers are able to identify students' weaknesses and help you to overcome them:

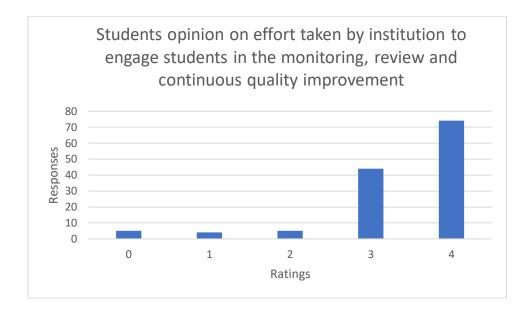
4 - Every time 3 - Usually 2 - Occasionally/Sometimes 1 - Rarely 0 - Never



14. Institution efforts to engage students in the monitoring, review and

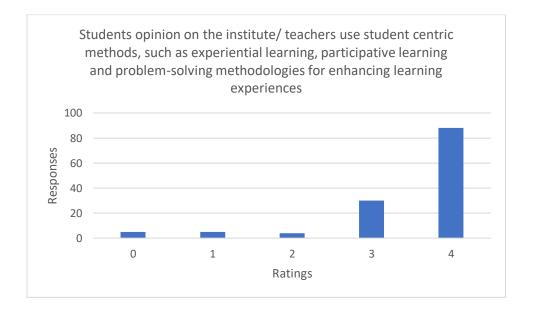
continuous quality improvement of the teaching learning process:

4 – Strongly agree 3 – Agree 2 – Neutral 1 – Disagree 0 – Strongly disagree



15. The institute/ teachers use student centric methods, such as experiential learning, participative learning and problem-solving methodologies for enhancing learning experiences:

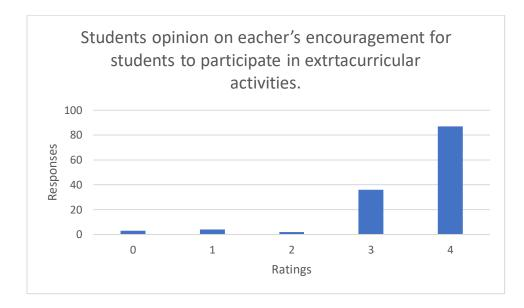
4 – To a great extent 3 – Moderate 2 – Somewhat 1 – Very little 0 – Not at all



16. Teacher's encouragement for students to participate in extracurricular

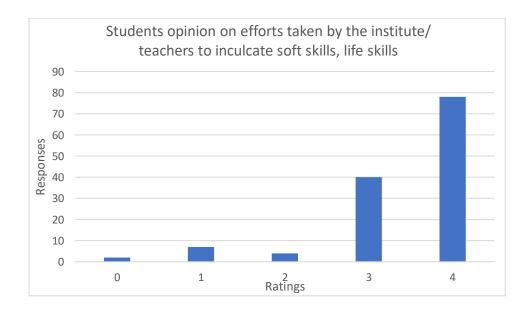
activities:

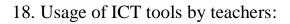
4 - Strongly agree 3 - Agree 2 - Neutral 1 - Disagree 0 - Strongly disagree



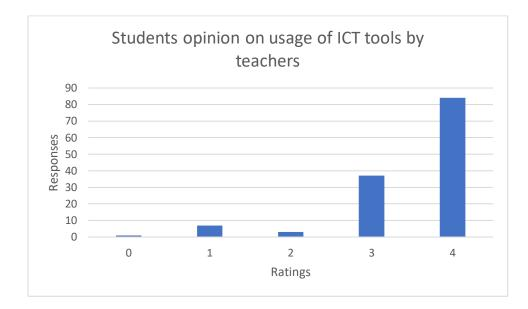
17. Efforts are made by the institute/ teachers to inculcate soft skills, life skills and employability skills to make you ready for the world of work:

4 - To a great extent 3 - Moderate 2 - Somewhat 1 - Very little 0 - Not at all





4 – Above 90% 3 – 70 – 89% 2 – 50 – 69% 1 – 30 – 49% 0 – Below 29%



19. Overall quality of teaching-learning process in the institute:

4 - Strongly agree 3 - Agree 2 - Neutral 1 - Disagree 0 - Strongly disagree

